

Series 8000 brass dual seal super-rapid fittings

Tube external diameters: 4, 6, 8, 10 and 12 mm Fittings threads: BSP (G1/8, G1/4, G3/8, G1/2)







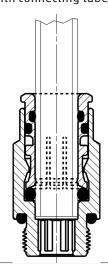
With its vast experience in manufacturing push-in connections for the pneumatics industry and its indepth research into fluid power systems,

Camozzi has developed Series 8000 superrapid fitting evolving from Series 6000, which has been extensively tested in the pneumatic sector. A patented additional seal provides a double tight on the tube, thus ensuring a highly reliable connection and avoiding any possible leakage that may occur. Connection and disconnection of the tube can be repeated several times without the use of proper tools and without compromising the performance of the fitting ot the sealing on the tube. The NBR seals are standard and can be easily replaced with FKM and EDM seals.

GENERAL DATA

| Diameters | ø 4, 6, 8, 10, 12 mm |
|------------------|---|
| Threads | Gas cylindrical ISO-228 (BSP) |
| Temperature | -20°C ÷ 80°C |
| Tube to connect | Polyamide (PA) 6 - 11 - 12, Polyurethane (PU), Polyethylene (PE), hytrel Polyester, PTFE and metal tubing (properly shaped) |
| Medium | All fluids compatible with the fitting materials requiring a leak-tight seal, e.g. water. For other fluids, please contact our technicians. |
| Materials | body and gripper: nickel-plated brass seals: NBR |
| Working pressure | -0.9 \div 60 bar The Series 8000 fittings can withstand a maximum pressure of 60 bar. However, the tube used might affect or limit the operating pressure considerably. |

Fitting with connecting tube



SERIES 8000 BRASS SUPER-RAPID FITTINGS

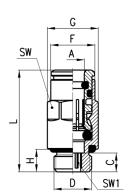
Fittings Mod. 8512



BSP Male Connector



| DIMENSIONS | | | | | | | | | | |
|-------------|----|-------|-----|------|------|---|------|----|-----|------------|
| Mod. | Α | D | С | F | G | Н | L | SW | SW1 | Weight (g) |
| 8512 4-1/8 | 4 | G1/8 | 5 | 8.8 | 13.5 | 6 | 23.8 | 12 | 2.5 | 14 |
| 8512 6-1/8 | 6 | G1/8 | 5 | 11.7 | 13.5 | 6 | 27 | 12 | 4 | 15 |
| 8512 6-1/4 | 6 | G1/4 | 6 | 11.7 | 16.4 | 7 | 28 | 15 | 4 | 25 |
| 8512 8-1/8 | 8 | G1/8 | 8.5 | 13.7 | 15.2 | 6 | 32.5 | 14 | 5 | 20 |
| 8512 8-1/4 | 8 | G1/4 | 7 | 13.7 | 16.4 | 7 | 31 | 15 | 6 | 24 |
| 8512 10-1/4 | 10 | G1/4 | 10 | 16.3 | 18.5 | 7 | 36.5 | 17 | 7 | 32 |
| 8512 10-3/8 | 10 | G3/8 | 4.5 | 16.3 | 20.5 | 7 | 31 | 19 | 8 | 38 |
| 851212-3/8 | 12 | G 3/8 | 4.6 | 18.4 | 20.5 | 7 | 30.5 | 19 | 9 | 30 |
| 851212-1/2 | 12 | G 1/2 | 5.6 | 18.4 | 24.8 | 8 | 31.5 | 22 | 9 | 50 |



Fittings Mod. 8522

BSP Swivel Male Elbow



| DIMENSIONS | | | | | | | | | | |
|-------------|----|-------|---|------|------|---|------|----|-----|------------|
| Mod. | Α | D | C | Е | F | Н | М | SW | SW1 | Weight (g) |
| 8522 4-1/8 | 4 | G1/8 | 3 | 14.5 | 10 | 6 | 21.5 | 9 | 12 | 18 |
| 8522 6-1/8 | 6 | G1/8 | 4 | 15 | 12.5 | 6 | 26 | 10 | 12 | 23 |
| 8522 6-1/4 | 6 | G1/4 | 4 | 16 | 12.5 | 7 | 26 | 10 | 15 | 30 |
| 8522 8-1/8 | 8 | G1/8 | 5 | 16 | 14.5 | 6 | 29 | 12 | 12 | 28 |
| 8522 8-1/4 | 8 | G1/4 | 5 | 17 | 14.5 | 7 | 29 | 12 | 15 | 34 |
| 8522 10-1/4 | 10 | G1/4 | 5 | 19.5 | 16.8 | 7 | 31.5 | 13 | 15 | 40 |
| 8522 10-3/8 | 10 | G3/8 | 5 | 19.5 | 16.8 | 7 | 31.5 | 13 | 19 | 50 |
| 8522 12-3/8 | 12 | G 3/8 | 7 | 20.5 | 19 | 7 | 33 | 15 | 19 | 55 |

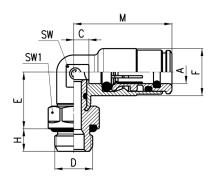
19

33

15

22

68



Fittings Mod. 8432

12

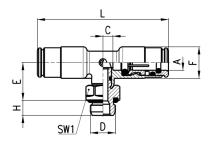
G 1/2

8522 12-1/2

BSP Swivel Male Tee

21.5





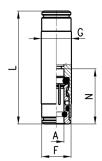
| DIMENSIONS | | | | | | | | | |
|------------|---|------|---|------|------|---|----|-----|------------|
| Mod. | Α | D | С | E | F | Н | L | SW1 | Weight (g) |
| 8432 4-1/8 | 4 | G1/8 | 3 | 14,5 | 10 | 6 | 43 | 12 | 25 |
| 8432 6-1/8 | 6 | G1/8 | 4 | 15 | 12,5 | 6 | 52 | 12 | 33 |
| 8432 8-1/8 | 8 | G1/8 | 5 | 16 | 14,5 | 6 | 58 | 12 | 42 |
| 8432 8-1/4 | 8 | G1/4 | 5 | 17 | 14,5 | 7 | 58 | 15 | 49 |

CAMOZZI Automation

Fittings Mod. 8580



Union Connector

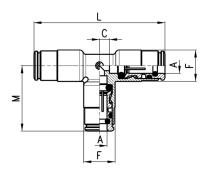


| DIMENSIO | NS | | | | | |
|----------|----|------|----|----|----|------------|
| Mod. | Α | F | G | L | N | Weight (g) |
| 8580 4 | 4 | 8,8 | 10 | 38 | 19 | 16 |
| 8580 6 | 6 | 11,7 | 12 | 45 | 22 | 23 |
| 85808 | 8 | - | 14 | 48 | 24 | 30 |

Fittings Mod. 8540

Tee Connector



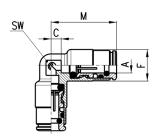


| DIMENSIO | NS | | | | | |
|----------|----|---|------|------|----|------------|
| Mod. | А | С | F | М | L | Weight (g) |
| 8540 4 | 4 | 3 | 10 | 21,5 | 43 | 22 |
| 8540 6 | 6 | 4 | 12,5 | 26 | 52 | 35 |
| 85408 | 8 | 5 | 14,5 | 29 | 58 | 49 |

Fittings Mod. 8550



Elbow Connector



| DIMENSIO | NS | | | | | |
|----------|----|---|------|------|----|------------|
| Mod. | А | С | F | М | SW | Weight (g) |
| 85504 | 4 | 3 | 10 | 21,5 | 9 | 15 |
| 85506 | 6 | 4 | 12,5 | 26 | 10 | 25 |
| 85508 | 8 | 5 | 14,5 | 29 | 12 | 34 |